# (MAIRS

# **SLIM SWING TURNSTILE MT325**



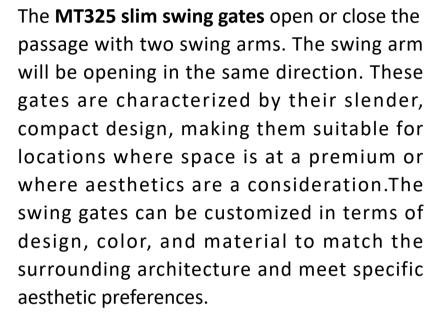












The slim retail turnstiles are designed with security in mind. They have features like antitailgating technology, which prevents unauthorized individuals from following closely behind an authorized user to gain entry. Some models also include alarms or indicators to alert security personnel to suspicious activity.

Swing gates can be single-leaf (a single gate panel) or double-leaf (two gate panels that swing open in opposite directions). The choice between single and double swing gates depends on factors like the width of the entrance and the desired aesthetic.





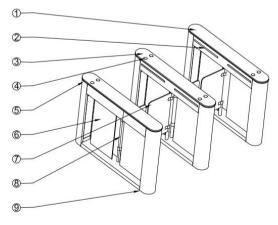


### **Technical Specifications**

Dimension	1200*180*980mm (3.94*0.60*3.22ft) (standard)
Material	SUS 304 and tempered glass, Black acrylic top
Swing arm Material	Acrylic with LED
Passage Width	600mm (1.97ft) -900mm(2.95ft)
Passage direction	Unidirectional/Bi-directional
Mechanism	DC Brushless Motor
Pass rate	40 persons/minute
Operating time	0.2 seconds
Power Supply	100V-240V 50/60Hz
Working Direction	Unidirectional/Bi-directional
Open Signal	Passive Relay (Dry Contact)
Communication	RS485/RS232
MCBF	3,000,000 Cycles
Working Temperature	-40°C ~ 70°C
Working Environment	Indoor

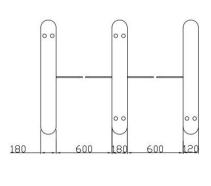
#### **Feature**

- LED ALERTS Indicate traffic direction with highlyvisible green and red. The front post LED will keep green arrow shows that the lane is available. The LED on the side will change based on the status of the gates.
- LANE STATUS LED If the access is granted, the LED will be in green. In standby, the LED is blue. If denied access, the LED flash red.
- ALARM FUNCTION Infrared sensor alarm function, in case of illegal intrusion and reverse intrusion.
- EMERGENCY EXIT The function allows free passage in the event of an emergency or power outage, automatic reset when power is restored.
- WORKING DIRECTION Single directional or Bidirectional is optional.
- AUTOMATIC RESET The swing arms will lock automatically within 5s if a person delay to access. (The time can be adjusted in the control board)
- ANTI-COLLISION When the gates instantaneously encounter an impulse force that is beyond the safety range, the arm will automatic reset in place. The mechanism will not be damaged at all.
- ANTI-PASS BACK The gate will stay in lock if someone wants to entry in the reverse direction.
- ANTI-TRAILING The gate will alarm if more than one person passby without permission.
- ANTI-INTRUSION The gate is locked automatically until a valid open signal is sent. When there is a valid signal, the gate will unlock within 0.2s.



1200

95% Maximum

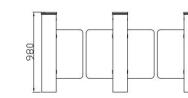




- 1 Acrylic Top Lid
- ② IR Sensor Cover
- Acrylic CARD WindowLane Status Indicator

**Relative Humidity** 

- ⑤ LED RGB
- 6 Acrylic Side Panel
- 7 Acrylic Barrier
- 8 Arm Holder
- Position of Fixing Screw





### Customization

- Dimension: Can be made according to the client's site.
- Material: 304 stainless steel to 316 stainless steel, or iron with powder coated (color can be customized).
- Swing arm material available in glass or acrylic.
- Swing arm LED optional. The arms are more visible in the dark.
- Lights and infrared sensors can be added.
- Mounting base (for above floor wiring) and removable base (for temporary events) can be added.
- Cutouts can be customized to fit any reader. Swipe card icon can be cancelled
- LOGO can be customized.
- Customized 3D drawings are available based on the site photos.
- OEM& ODM service is available.

#### Access control system

Our gates come with relay signals and RS485/RS232 interfaces. You can use your own access control system, or we can provide a complete access control system to you.



Remote control



RFID card



QR code/barcode



Counter



Face recognition



Fingerprint recognition



Coin collection



**Button** 


#### We also offer customization services.







Cutouts can be customized to fit any reader.



Other frame colors available, RAL or RGB required.

















LOGO can be customized.



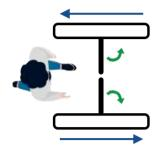




## **Emergency mode**



Powered of equipment with Super Capacitor Backup





In case of a power outage, swing arms are unlocked and open automatically.

## **Lane combination**







Two lanes



Three lanes

